

## Selection: Semi-hermetic Reciprocating Compressors Input Values

Compressor model (66G-80.2Y)

Mode Refrigeration and Air

conditioning

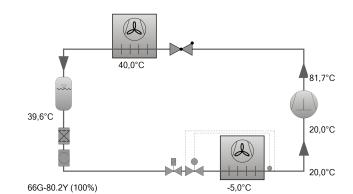
Refrigerant R404A

Reference temperature Dew point temp.

Evaporating SST -5,00 °C
Condensing SDT 40,0 °C
Liq. subc. (in condenser) 0 K
Suction gas temperature 20,00 °C
Operating mode Auto

Power supply 400V-3-50Hz

Capacity control 100% Useful superheat 100%



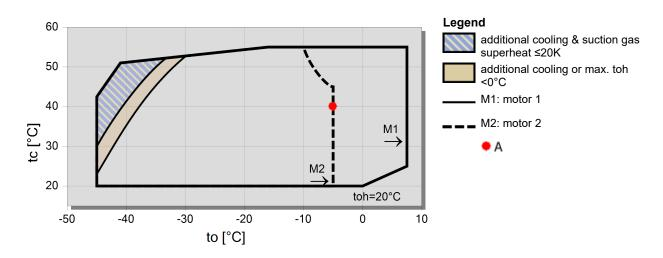
### Result

Compressor	66G-80.2Y-40P
Capacity steps	100%
Cooling capacity	170,7 kW
Cooling capacity *	170,7 kW
Evaporator capacity	170,7 kW
Power input	61,2 kW
Current (400V)	111,6 A
Voltage range	380-420V
Condenser capacity	232 kW
COP/EER	2,79
COP/EER *	2,79
Mass flow	4833 kg/h
Operating mode	Standard
Discharge gas temp. w/o cooling	81,7 °C

\*Performance data of single compressor certified by ASERCOM (see T.Data/ Notes)

\*According to EN12900 (20°C suction gas temp., 0K liquid subcooling)

## Application Limits 100% 66G-80.2

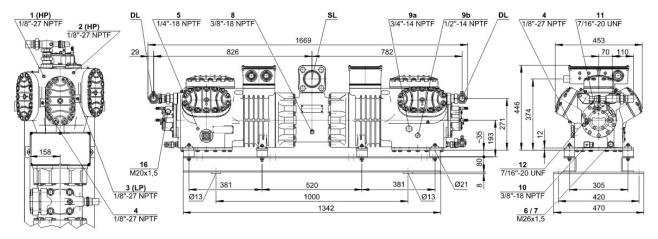


1/4



# Technical Data: (66G-80.2Y)

## **Dimensions and Connections**



BITZER Software v7.0.0 rev0

**Technical Data** 

19.03.2024 / All data subject to change.

Technical Data	
Displacement (1450 RPM 50Hz)	253,6 m3/h
Displacement (1750 RPM 60Hz)	306,1 m³/h
No. of cylinder x bore x stroke	6+6 x 75 mm x 55 mm
Weight	518 kg
Max. pressure (LP/HP)	19 / 28 bar
Connection suction line	76 mm - 3 1/8"
Connection discharge line	2x35 mm - 1 3/8"
Connection cooling water	R 3/4"
Oil type R134a/R407C/R404A/R507A/R407A/R407F	tc<55°C: BSE32   tc>55°C: BSE55 (Option)
Oil type R22 (R12/R502)	B5.2 (Standard)
Motor data	
Motor voltage (more on request)	380-420V PW-3-50Hz
Max operating current	2x78.0 A
Winding ratio	50/50
Starting current (Rotor locked)	2x180.0 A Y / 2x323.0 A YY
Max. Power input	2 x 45,1 kW
Extent of delivery (Standard)	
Motor protection	SE-B2
Enclosure class	IP54 (Standard), IP66 (Option)
Vibration dampers	Standard
Oil charge	9,50 dm³
Available Options	
Connection suction line	Option
Discharge shut-off valve	Option
Discharge gas temperature sensor	Option
Start unloading	Option
Capacity control	100-83-66-33-17% (Option)
Additional fan	Option
Water-cooled cylinder heads	Option
Oil service valve	Option
Crankcase heater	2 x 140 W (Option)
Oil pressure monitoring	MP54 (Option), Delta-PII (Option)
Sound measurement	
Sound power level (+5°C / 50°C)	87,0 dB(A) @ 50Hz
Sound power level (-10°C / 45°C)	86,5 dB(A) @ 50Hz
Sound power level (-35°C / 40°C)	(93,5) dB(A) @ 50Hz
Sound pressure level @ 1m (+5°C / 50°C)	79,0 dB(A) @ 50Hz
Sound pressure level @ 1m (-10°C / 45°C)	78,5 dB(A) @ 50Hz
Sound pressure level @ 1m (-35°C / 40°C)	(85,5) dB(A) @ 50Hz

3/4

BITZER Software v7.0.0 rev0

19.03.2024 / All data subject to change.

4/4

## **Semi-hermetic Reciprocating Compressors**

**Motor 1 =** e.g. 4TES-12 with 12 "HP", primary for air-conditioning (e.g. R22,R407C) and air-conditioning with R134a at high ambient temperatures.

**Motor 2 =** e.g. 4TES-9 with 8 "HP", universal Motor for medium and low temperature application (e.g. R404A, R507A, R407A, R407F) and air-conditioning with R134a

Motor 3 = e.g. 4TES-8, for medium temperature applications and R134a

For more information concerning the application range use the "Limits" button.

## Operation modes 4VES-7 to 6FE-44 and 44JE-30 to 66FE-88 with R407F/R407A/R22

CIC = liquid injection with low temperature application, suction gas cooled motor.

## **ASERCOM** certified performance data

The Association of European Refrigeration Component Manufacturers has implemented a procedure of certifying performance data. The high standard of these certifications is assured by:

- \* plausibility tests of the data performed by experts.
- \* regular measurements at independent institutes.

These high efforts result in the fact that only a limited number of compressors can be submitted. Due to this not all BITZER compresors are certified until now. Performance data of compressors which fulfil the strict requirements may carry the label "ASERCOM certified". In this software you will find the label at the respective compressors on the right side below the field "result" or in the print out of the performance data. All certified compressors and further information are listed on the homepage of ASERCOM.

## Condensing capacity

The condensing capacity can be calculated with or without heat rejection. This option can be set in the menu Program  $\Box$  Options. The heat rejection is constantly 5 % of the power consumption. The condensing capacity is to be found in the line Condensing cap. (with HR) resp. Condensing capacity.

#### Data for sound emission

Data based on 50 HZ apllication (IP-units 60 Hz) and R404A if not declared. Sound pressure level: values based on free field area conditions with hemisperhical sound emission in 1 meter distance.

#### General remarks regarding sound data

Listed sound data were measured under testing conditions in our laboratory. For this purpose the free-standing test sample is mounted on a solid foundation plate and the pipework is connected vibration-free to the largest extend possible. Suction and discharge lines are fixed in a flexible configuration, such that a transmission of vibrations to the environment can be largely excluded. In real installations considerable differences might be observed, compared to the measurements in the laboratory. The airborne sound emitted by the compressor can be reflected from surfaces of the system and this may increase the airborne sound level measured close to the compressor. Vibrations caused by the compressor are also transferred to the system by the compressor feet and piping depending on the damping ratio of the fixings. Thus, the vibrations can induce other components to such an extent that these components contribute to an increase in airborne sound emission. If required, the transfer of vibrations to the system can be minimized by suitable fixing and damping elements.